ERRINGTON ELEMENTARY SCHOOL



1390 Fairdowne Road, Errington, BC VOR 1V0 Phone: (250) 248-8446 Fax: (250) 954-1593 Website: http://ees.sd69.bc.ca

Principal: Mrs. Sheila Morrison Email: smorrison@sd69.bc.ca

Vice-Principal: Ms. Shauna Huggins Email: shuggins@@sd69.bc.ca

December 21, 2018

Principal's Message

As this will be the last EES newsletter prior to the winter break, I would like to take this opportunity to wish you a happy holiday season with your families. We have a very generous community and it has been heartwarming to see the many ways people give to one another – whether it is the gift of time, material goods to those who face difficult times, or just giving for the goodness that we feel in reaching out to one another with kind gestures. In the gift of giving, we are teaching children valuable lessons in social responsibility and community service. The article below shows how helping others promotes confidence and self-esteem:

Children want to feel like they play an important role in their community. Volunteering can help your child build important social skills and develop self-confidence—which will also benefit him in school. Find a volunteer or community service activity you and your child can do together. Here are some ideas:

- Bake something for a senior citizen or a parent of a new baby.
- Make sandwiches for people who are homeless.
- **Help take care of a pet.** If a neighbor is going away for a few days, you and your child could offer to feed and walk the dog.
- Take part in a clothing drive. Collect coats, gloves and hats and donate them to local shelters
- **Donate money he has earned.** It's nice when your child sees you give money to a charity. But he'll remember it longer if he gives away even a small sum of his own money to help others.

Source: Elementary School Parents December 2017 Vol.29, No.4

Food at EES

Many of you know that we have a breakfast program where we offer fresh fruit, bagels, and milk to any student who joins us in our foyer in the morning before school starts. We rely on donations from our generous community to run this program. We do not collect money from students for this, but we do encourage donations to our collection jar when you can.

We also provide students with "top-ups" to their lunch from time to time. We have noticed a large number of students lining up at our lunch kitchen to get food items. We have asked their classroom teachers to be the first point of contact to determine whether or not a student should be visiting the kitchen at lunch (teachers check to see what they have in their lunch before letting them go to the kitchen). We are very concerned that some students have been discarding food they have brought from home and getting food top-ups from the kitchen. We are happy to provide additional food when needed, but we also keep track of who is getting food. If visits become regular, we will be contacting those parents to inform them. We know that families have various different lifestyle choices around food and we want to work with parents to ensure that we are respecting food choices and also able to help out from time to time. If a child tells us they don't like something in their lunch, we ask them to bring it home and have a conversation about food preferences and options with their families.

In regards to microwaves, some classrooms have one and some have made a choice to not have a microwave. We do have a microwave in the lunch kitchen that some students use from time to time, but please be aware that students are required to wait in line for their turn. It can take several minutes for them to get their food heated up and by the time they return

to their classroom, the lunch eating period is almost over. We highly recommend using a thermos as an option to keep food warm without having to use a microwave.

New Parking Area

We are very impressed with how well parents have transitioned to the new system – THANK YOU for your cooperation, patience, and following the routines outlined in the last newsletter! We are still awaiting some signage and finishing work, but things are running quite well! A gate will be installed soon and it will be open between about 7:30am-5:00pm (and will be kept open longer for special events). After observing patterns and collecting feedback from users for the two weeks, we have come up with the following list of reminders to help make things run smoothly:

- Please use your turn signals to indicate what you plan to do. If you plan to use the drop-off/pick-up lane, use your right turn signal as you come around the bend by the "island". If you plan to park in a stall, use your left turn signal so the traffic supervisors are aware of what you are doing. If you are pulling out of the dropoff/pick-up lane, use your left signal so that others coming through are aware that you plan to pull out.
- ❖ Remember to pull right up as far as you can in the drop-off/pick-up lane. If there are cars ahead of you but you see open space in front of them, please pull ahead and fill in the spaces ahead of them (using your right turn signal to indicate what you are doing). We are really trying to avoid having vehicles stopping at the bend by the island.
- When using the drop-off/pick-up lane, we recommend that children get out on the passenger side so they avoid traffic.
- ❖ We are noticing the most congestion between 8:05-8:15 in the morning and between 1:55-2:07 in the afternoon. If you are parking in a stall in the morning to walk up to the school with your children, we ask that you wait until 8:20 to exit your stall. This will reduce the amount of vehicles backing up into traffic during the busiest times. The same goes for the afternoon pick-up. If you have parked in a stall and walked up to the school to meet your child, please wait until 2:07pm to exit.
- ❖ If you are parking in a stall and getting out, please make sure to keep your children with you and wait until it is safe to cross over to the walking path.
- If you are trying to park in the lower lot and there are no more stalls available, please park along Fairdowne Rd. for overflow. We ask that you use the wide, paved walking path into the new lot and up the paved walkway next to the field by the school.

Use of Technology

We value the use of technology as an integral part of teaching and learning. Our handheld devices have become part of our daily routines and give us access to a wide variety of tools, including photographing our students doing all sorts of activities at school. We have noticed that some photos of our students have appeared on social media – we understand that people taking and sharing photos during school sanctioned activities are doing so with good intentions. What people may not realize is that we have a number of students who have media



restrictions in place and parents have indicated they do not want their child's photo to appear publically. In order to respect the privacy of our students, we ask that you do **NOT** download, copy, or distribute any pictures or other personal information through social media that contain images of students and/or student work other than your child's.

A Message From Oceanside Public Health Services

Influenza season is approaching! Oceanside Public Health is extending an invitation to families with eligible children to attend one of our family flu clinics throughout November and December. Please call Oceanside Public Health Services at

250-947-8242 if you would like to book a family flu appointment.

In addition, Oceanside Public Health will be hosting a public influenza drop-in clinic for all eligible individuals on Monday November $5^{th}/18$ from 10am-2pm at the Qualicum Beach Civic Centre. No appointment necessary.

Information regarding eligibility for publically funded vaccine can be found at: http://www.viha.ca/flu/

Communicable Infections

We monitor student attendance closely and during this time of year, illness is common. We would like to remind you that if your child shows signs of a communicable infection, it needs to be diagnosed and treated by a medical provider. Please contact us at the school if your child has a communicable infection so that we can work with you on determining if and how long your child needs to be absent from school. We use a guide provided by Island Health to help us prevent the spread of common childhood illnesses. When calling in your child's absence, we also appreciate knowing what kind of illness is causing them to be away. We track patterns and are required to report to Island Health if there is an unusual number of absences due to illness.

Washroom Etiquette

We have noticed that the student washrooms are getting very messy each day. Toilets aren't flushed, urine is often on the floor in front of the boys' urinal, there are things in the toilets that should not be there (food and food wrappers, pens/pencils, etc.), and there have been cases where graffiti has been written on the walls. This has caused plumbing issues and as we have had to close washroom stalls down during the day for cleaning, it reduces the number of toilets available for student use throughout the day. It also causes additional time to clean in the evenings when the custodial staff should be concentrating on cleaning the rest of the school properly. We are very concerned about the state of the washrooms and have been monitoring them throughout the day. We hope that you will help by reminding your children about responsible washroom use.

Reporting Student Absents

When reporting your child's absence, please call the office at 250-248-8446 (after hours you can leave a message on our answering service – just listen for the option to report a student absence in the directory). It is important to let the office know if your child will be late or not attending school for the day(s) so your child is accounted for. It only takes a minute. If your child is not at school or late you can expect to receive a call to your main number. Thank you in advance for reporting early!

NEW WAY TO PAY

This year our district has made it possible to pay for any school fees online. If your student's classroom teacher has requested to use agendas, a sheet with detailed instructions on how to sign up for School Cash Online has come home. If your student's teacher is not using agendas this year a detail sheet will come home shortly. On our Errington Website there is a direct link to www.schoolcashonline.com, it is quite easy to sign up. Once signed up you will receive email notifications if there is a fee associated with your student. You are still able to pay for any school fees with cash or cheque, but we are offering the option to pay online.

As always if you need any help navigating this system please feel free to call the office and they will be happy to help you.

News From Your Library

LOST AND OVERDUE BOOKS: We ask that students be really great at returning books this year. If a book is lost, please either bring one from home which is similar quality and genre, or pay the replacement cost to the Library. Having a special spot at home for library books can help with remembering. Also having a big ziploc bag to keep library books in will help with keeping them clean and free from juice spills!

OUR FRIDAY VOLUNTEER!: We are very happy to welcome Dena Lane (a school mom) in our Library on some Friday afternoons. Thanks Dena!

LINKS FROM HOME: You can access many awesome reading resources directly from home on your computer. By going to www.sd69.bc.ca/schools/EES you can click on the Library Website. Here, you'll find links to research tools including World Book Online and more. Click on the library CATALOGUE to access our EES books.

If you have any questions or concerns, please don't hesitate to contact me at jrichards@sd69.bc.ca. Thank you!

Janet Richards, Teacher Librarian Cathy Macrae, Library Clerk



Donate Your Book Credit to EES Library!

Cozy Corner Books in Coombs has a great offer for us. You can bring in your books to Cozy Corner and donate all or part of your book credit to our school. Cozy Corner has about 60,000 books - you're sure to find something you love, too. They sell their books at half off cover, and give credit for 25%. That means for every \$10 book, you could donate your \$2.50 credit to EES. It all adds up, and puts great books in the hands of our students! Thank you very much to Sean Wallington and Lorien Hammond for this great support of our Library.

Find Cozy Corner at Coombs Emporium, 2300 Alberni Hwy, Coombs, phone 250-586-0222.



Ms. Rostron's class had an awesome day last week decorating gingerbread houses!

We would like to thank Ms. Rostron's mom, Nora for making all of the royal icing required and also to Thrifty's for their gift card donation for this activity!



Headlice

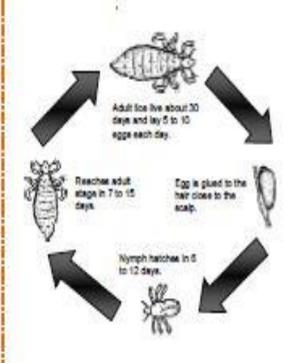
It's that time of year – headlice is back in town! A reminder to parents to start checking your child(ren)'s head and let's be preventative. If in need, the school does have lice combs and pamphlets describing the recommended treatment – just ask at the office.

Information is posted on our website, in the General Information section and included in this newsletter.



HOW TO GET RID OF HEAD LICE WET COMBING

LIFECYCLE OF THE HEAD LOUSE



HEAD LICE FACTS

- Lice are tiny insects about the size of a sesame seed.
- Anyone with hair can get head lice.
- Lice do not have wings and cannot fly or jump.
- Lice move quickly in dry hair and this makes them hard to see.
- Lice do not live long once they are off the head. They only lay eggs close to the scalp.
- Having head lice does not always make the scalp itchy.
- Lice commonly move to other heads when heads touch and rarely by sharing hairbrushes and combs.

- Lice are common where children play or work closely together.
- Once a lice egg has hatched, the empty eggshell stays stuck to the hair.
- If you find an eggshell more than half an inch away from the scalp, it is most likely empty.
- The eggshells are white and look like dandruff but cannot be brushed or blown away.

WHEN TO CHECK

- Regularly ONCE A WEEK after shampooing
- If your child's playmates have head lice
- When a family member has head lice
- When a person is scratching his or her head more than usual

WHAT YOU NEED

- Shampoo and white-coloured conditioner (low-priced is fine)
- Wide-tooth comb to untangle hair
- Towels and paper towels
- Lice comb we recommend a narrow comb with fine teeth and slanted tips, such as a "Bug Busting" comb, that makes it easier to remove lice.
- Lice combs are available at many Public Health Units and pharmacies.

HOW TO CHECK FOR LICE W


- THE WAY
- 1. Wash and rinse hair.
- Put enough conditioner on the hair to cover the whole scalp (usually about 2 handfuls).
- 3. Use a wide-toothed comb to get tangles out.
- Begin combing the head carefully with the lice comb. While you are combing over the head, keep the teeth of the comb touching the scalp at all times.
- 5. Checking can be done with the head forward over the sink, combing from the back of the head to the front, or from a sitting position going from the front of the head to the hock
- Pull the comb through the hair in one stroke.If the comb tugs, add more conditioner.
- After each stroke, wipe the comb on a paper towel and look for lice.
- Make sure to comb the entire head, checking for lice after each stroke.

If you find any lice, move onto the treatment process.

IF YOU FIND LICE

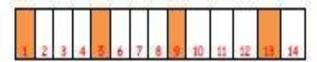
- Hats, pillowcases, combs and hairbrushes that have had contact with the head in the previous 2 days could be considered for cleaning in hot soapy water.
- Clean the supplies that you used for checking for lice in hot soapy water.
- You DO NOT need to spend time cleaning the house.

Use this chart to keep track of the days (shaded areas) that you need to comb and condition.



TREATMENT (IF YOU FIND LICE)

- With the conditioner still on, pull the comb through the hair in one stroke from the front to the back of the head. Keep the teeth in contact with the scalp for the entire stroke.
- After each stroke, rinse the comb in warm water. Check the comb for lice before you pull it through the hair again to make sure you do not put lice back onto the head.
- Keep combing over the entire head until you find no more lice.
- Rinse the hair to remove conditioner. Leave the hair wet.
- Untangle the hair with a wide-tooth comb to take out the knots.
- Comb the whole head again with a lice comb, rinsing the comb after each stroke to make sure there are no more lice.
- Keep repeating the steps every 4 days for a full two weeks to make sure that new lice are removed as the eggs hatch.



 If lice are found on the fourth combing, add one more combing in 4 days.

For more information, contact your local Health Unit;

www.viha.ca/locations/health_units/

Oceanside Public Health Services Parksville Family Place 494 Bay Avenue, Parksville

Tel: 250-947-8242 Child, Youth and Family Community Health P-1001-01-16 - Revised 2016-09-16





Projects we offer:
Horse
Rabbit/Cavy
Beef
Poultry
Sheep
Photography
Dog
Honey Bee
Woolcraft and more

4-H

2019
REGISTRATION
OPEN
FOR CHILDREN

Parksville Qualicum Beach

AND YOUTH

AGES 6 - 21



CANADA 4-H British Columbia

> Learn To Do By Doing



WHAT IS 4-H?
WANT TO KNOW MORE ABOUT 4-H PROGRAMS?
GO TO: 4-H-canada.ca

4-H offers children & youth:

Fun and Friendship | High School Credits | Animal Husbandry Hobby and Life Skill Development | Leadership Development 4-H Camps, Scholarships | Travel Opportunities 4-H Country Fairs | Judging Rallies and more...









For more information contact: Denise Whitson • 250-752-9086 | mvalley@uniserve.com

Dad's Night Out: Free Skate Night



Oceanside Place Arena Tuesdays, 6:45-7:45pm

> Nov 6, Dec 4, Jan 8, Feb 5, Mar 5

Take part in more **BLT Dad's Night Out Events:**

Nov 20, Errington Elem Dec 11, Family Place Munchkinland



Information at rdn.bc.ca/recreation

Ravensong Aquatic Centre 737 Jones St, Qualicum Beach 250-752-5014

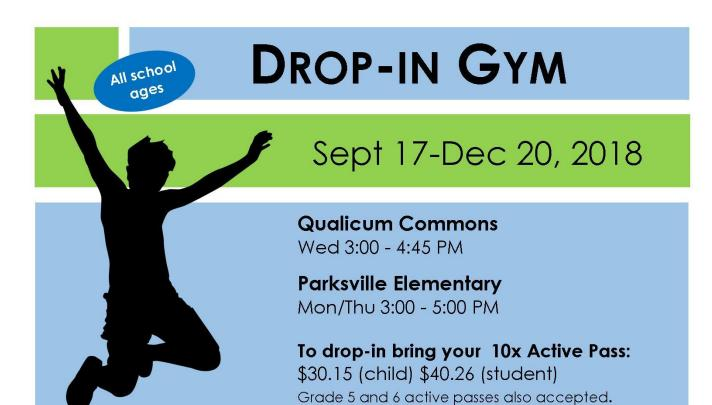
Oceanside Place Arena 830 W Island Hwy, Parksville 250-248-3252

Find us on











Information at rdn.bc.ca/recreation

Ravensong Aquatic Centre 737 Jones St, Qualicum Beach 250-752-5014

830 W Island Hwy, Parksville 250-248-3252





Find us on



FREE SKATE LESSONS FOR YOUTH 13-18 YRS

Join your friends, learn to skate!


Mon, Oct 1-Oct 29 4:00-5:00pm

Mon, Nov 5-Dec 3 4:00-5:00pm

Mon, Jan 14-Feb 4 4:00-5:00pm

Mon, Feb 25-Mar 11 4:00-5:00pm

FREE but you must register as space is limited. 13-18yrs





REGIONAL Register at rdn.bc.ca/recreation

Ravensong Aquatic Centre 737 Jones St, Qualicum Beach 250-752-5014 Oceanside Place Arena 830 W Island Hwy, Parksville 250-248-3252 Find us on







13-18 years

TEEN SWIM

Teens only at RAC every Friday night

Ravensong Aquatic Centre

Fridays, 7:00-9:00 pm





Information at rdn.bc.ca/recreation

Ravensong Aquatic Centre 737 Jones St, Qualicum Beach 250-752-5014 Oceanside Place Arena 830 W Island Hwy, Parksville 250-248-3252 Find us on







11-14 YRS

DODGEBALL

Are you ready for some high energy fun?

Craig Street Commons

Fridays, 4:15-5:15 pm

Nov 9—Dec 14

\$26.80 / 6

Late registration is welcome





Register at rdn.bc.ca/recreation

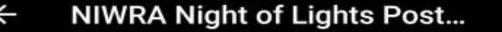
Ravensong Aquatic Centre 737 Jones St, Qualicum Beach 250-752-5014 Oceanside Place Arena 830 W Island Hwy, Parksville 250-248-3252 Find us on



















A wildLIGHT experience for the whole family!

Fridays & Saturdays, 6:00 - 8:00 pm (December 7, 8, 14, 15, 21, 22)

Admission is by PRE-PURCHASED ONLY ticket \$5 per person • Children 12 & under free (ticket required)

There is a FREE SHUTTLE available! The pick up location is at Craig Street Commons (330 Craig Street, Parksville) Shuttle Passes will be issued upon event ticket purchase.


As space is extremely limited, parking on-site at NIWRA will be available by pre-purchased parking pass only. • Cost: \$5 per vehicle PARKING ON LEFFLER ROAD IS PROHIBITED

ALL TICKETS AVAILABLE AT BEAR DEN GIFT SHOP at NIWRA













North Island Wildlife Recovery Centre 1240 Leffler Rd, Errington • www.niwra.org • 250-248-8534





17th Annual Qualicum Beach Seedy Saturday (2019)

Theme: "Seeding the Future"

When: Saturday, February 2, 2019 10:00 a.m. - 3:30 p.m.

Seedy Saturday Events, Activities & Speakers

Where: Qualicum Beach Civic Centre, 747 Jones St, Qualicum Beach, BC

<u>Seed Swap:</u> Lions Room <u>Speakers:</u> Windsor Room

Speakers: 10:30 a.m. - 12:00 p.m. Carolyn Herriot

Topic: 'Eco-Nutrition - The Future of Food'

12:30 p.m. - 2:00 p.m. <u>Larry Church</u> <u>Topic:</u> 'Mason Bees Through the Seasons'

Other Activities: 70+ Participants, Seed Swap, Master Gardeners, Seedy Cafe, Milner Garden's

'Shoots with Roots' children's program, Door Prizes & Raffle

Raffle Prizes: (BC Gaming Licence # 111502) *** Only 1000 Tickets at \$2.00 each ***

1st: Glass Art Piece by Ted Jolda valued at \$200

2nd: QF Gift Certificate valued at \$200

3rd: Rain Barrel donated by Dolly's Home Hardware valued at \$120

4th: Lee Valley Gift Certificate valued at \$100

Cost: Admission by Donation

Other: Town of Qualicum Beach truck in parking lot to collect pesticides/herbicides

Contact: Murray Chantler, Publicity Coordinator 250 248-7712

Email: publicity@qbseedysaturday.ca

Website: www.qbseedysaturday.ca



Information at rdn.bc.ca/recreation

Ravensong Aquatic Centre 737 Jones St, Qualicum Beach 250-752-5014 Oceanside Place Arena 830 W Island Hwy, Parksville 250-248-3252





Find us on



December 10, 2018

This winter RDN Recreation and Parks has drop-in gym, swim and skates in addition to registered programs and events to offer. Check it out at rdn.bc.ca/recreation

Drop-in Gym is open till December 19th and then re-opens January 7th.

Pick up an Active Pass and come to after school drop in activities: Craig Street Commons- Mondays and Thursdays from 3:00 to 5:00 pm Qualicum Commons- Drop in Gym Wednesdays from 3:00 to 4:45 pm

Junior Adaptive Gymnastics 7yrs+

This is a smaller class to support children with a variety of confidence, attention and learning concerns. Tue, Jan 8 from 5:45 to 6:30 pm Craig Street Commons.

Adaptive Swim Program 5-15yrs

This swim program is for children with learning and behavior differences. A variety of techniques are used to support the child's abilities and learning styles. Wed, Jan 9-Mar 13, 1:45-2:30pm. \$79.15 #9733

Claytime Creations 5-11 years

Join local pottery artist Anne Marie Veal to learn clay skills. Each month has a theme. Classes are on Tuesdays at Qualicum Commons from 3:00-5:00 pm. Full details online.

Basketball 8-11yrs

Join us on the court to practice dribbling, passing and shooting. Qualicum Commons, Wed, Jan 9-Feb 27, 4:45-6:00pm Cost is \$24.15

Free Youth Skate Lessons

Do you cling to the rink boards when you go skating? These free lessons will give you the confidence you need to glide around the ice. Register today for the Jan 14 or Feb 18 start dates. Mon, 4:00-5:00pm.

Learn to Skate Program

Led by Skate Canada Certified coaches, these lessons will develop your skating skills for a lifetime enjoyment or to go on to participate in other ice sports. Register for the winter program on either Tue or Wed. View details online

Events

Winter Wonderland On Ice

December 15-31

It is a holiday tradition to take part in this magical skating event at Oceanside Place Arena. Special lighting and décor makes you feel as though you are skating on an outdoor pond at night. Even if you do not skate, come by and view the lights from the deck. Wheel chairs and strollers are welcome. The public skating schedule with free skates will be available November 23rd at rdn.bc.ca/recreation.

Winter Wonderland on Ice Free Teen Skate 13-18yrs

Grab a friend and head to Oceanside Place Arena to celebrate the holidays with a free skate at the magical Winter Wonderland on Tuesday, December 18th from 7:00 to 8:30 pm. Admission and skate rentals are free, courtesy of RDN Youth.

Holiday Swim

Come to Ravensong Aquatic Centre for the annual holiday swim on Saturday, December 22 from 1:30 to 5:00 pm. Join in reindeer pool games and a visit with Santa. Regular admission.

Christmas Eve Free Skate

Get into the Christmas spirit and enjoy a skating session on Winter Wonderland at Oceanside Place Arena on Monday, December 24 from 1:00 to 3:00 pm. The special displays and lighting will make this a family favourite event. Free admission and skate rentals courtesy of Tim Horton's.

Boxing Day Skate

Join your family and friends at Oceanside Place Arena for the annual Boxing Day Skate, December 26th, 1:00 to 4:00 pm. All three ice surfaces are open for skating. You can enjoy skating around on Winter Wonderland or playing pond hockey. Regular admission.

FREE New Year's Eve Family Celebration

Celebrate New Year's Eve family style at Oceanside Place Arena on Monday, December 31st from 5:00 to 8:00 pm. Enjoy the last skate of the year on Winter Wonderland, join the family fun pond hockey, make a craft, listen to great entertainment and join in the early countdown at 8:00 pm. Food will be available to purchase at the event. Admission and skate rentals are free courtesy of Tim Horton's, Parksville. Tickets are required and are available at Oceanside Place Arena.

Polar Bear Splash

What better way to start the New Year. Come down and join in the fun, either as a spectator, volunteer or participant who takes the splash into the water. Warm up with a cup of hot chocolate and cheers from the crowd. Register onsite at 11:30am. Parksville Beach. Tuesday, Jan 1 12:00 noon.

EES Calendar of Events				
January	7	School Reopens after Winter Break		
	18	Crazy Hair/Hat Spirit Day		
	29	Dad's Night Out – RDN/ACRA event at the EES gym (6:30pm-7:30pm)		
February	12	Dad's Night Out – RDN/ACRA event at the EES gym (6:30pm-7:30pm)		
	14	Red/White/Pink Spirit Day		
	18	BC FAMILY DAY		
	19	Professional Development Day – No School		
March	15	Idiom Spirit Day		
	15	Last day of school before Spring Break		
April	1	School Re-opens after Spring Break		
	3-9	Scholastic Book Fair		
	18	Professional Development Day – No School		
	19	GOOD FRIDAY – No School		
	22	EASTER MONDAY – No School		
	26	Animal Spirit Day		
	30	Grade 7 Health and Wellness Fair		
May	17	Conferencing Adjustment Day - No School		
	21	VICTORIA DAY – No School		
	27	Grade 6 Immunizations (Booster Shots)		
June	27	Last day of school, ends 3 hours early (11:00)		

Please note the above calendar will be updated as new events occur

×-----×

Electronic Newsletters

Parant Nama

EES newsletters are provided bi-weekly on Fridays. Newsletters are posted to the EES website and parents who have registered will receive a notification email and link when a newsletter has been posted. Most parents use this option and it certainly reduces the amount of paper and time required to prepare newsletters. Subscribing to the electronic newsletter is very simple.

Sign up through the Errington Elementary School website (http://ees.sd69.bc.ca) by entering your email address in the area "Sign up for our newsletter & keep in touch" found near the bottom of the home page. After you enter your email and click on "GO" an email will be sent to your email address. You must respond to the email to become a verified member to receive newsletters. There is an option to "Unsubscribe" at any time you choose.

If you would prefer to receive a paper copy of the newsletter, please fill out the tear-off below and return to the school as soon as possible. We will only print a paper copy to those who have filled out the tear-off below. Please note that you need to indicate your desire for a paper copy of the newsletter each year. We will keep a few extra copies in the main office for pick-up if necessary.

ı alei		
Stude	ent Grade(s)	Classroom Teacher(s)
	· <i>,</i>	, ,
	I would prefer to receiv	e a paper copy of the EES Newsletter.

Student Name (s)